CLASS OF 2011
EMPLOYMENT REPORT

The Class of 2011 consists of 221 graduates. Of those 221, the status of 210 is known. The statistics in this report are calculated from the 210 graduates whose status was known as of February 15, 2012. **Of the 210, 159 (75.7%) reported being employed and five (2.4%) reported seeking a degree full time.**

TYPE of EMPLOYMENT	Full-time	Part-time	Total #	Percentage
Employed - Bar Passage Required	125	7	132	59.7%
Employed - JD Advantage	12	2	14	6.3%
Employed - Professional Position	4	1	5	2.3%
Employed - Non - Professional		1	1	0.5%
Employed - Job Type Unknown			7	3.2%
Pursuing a Graduate Degree Full Time			5	2.3%
Unemployed - Not Seeking			6	2.7%
Unemployed - Seeking			40	18.1%
Employment Status Unknown			11	5.0%
TOTALS	141	11	221	100.0%

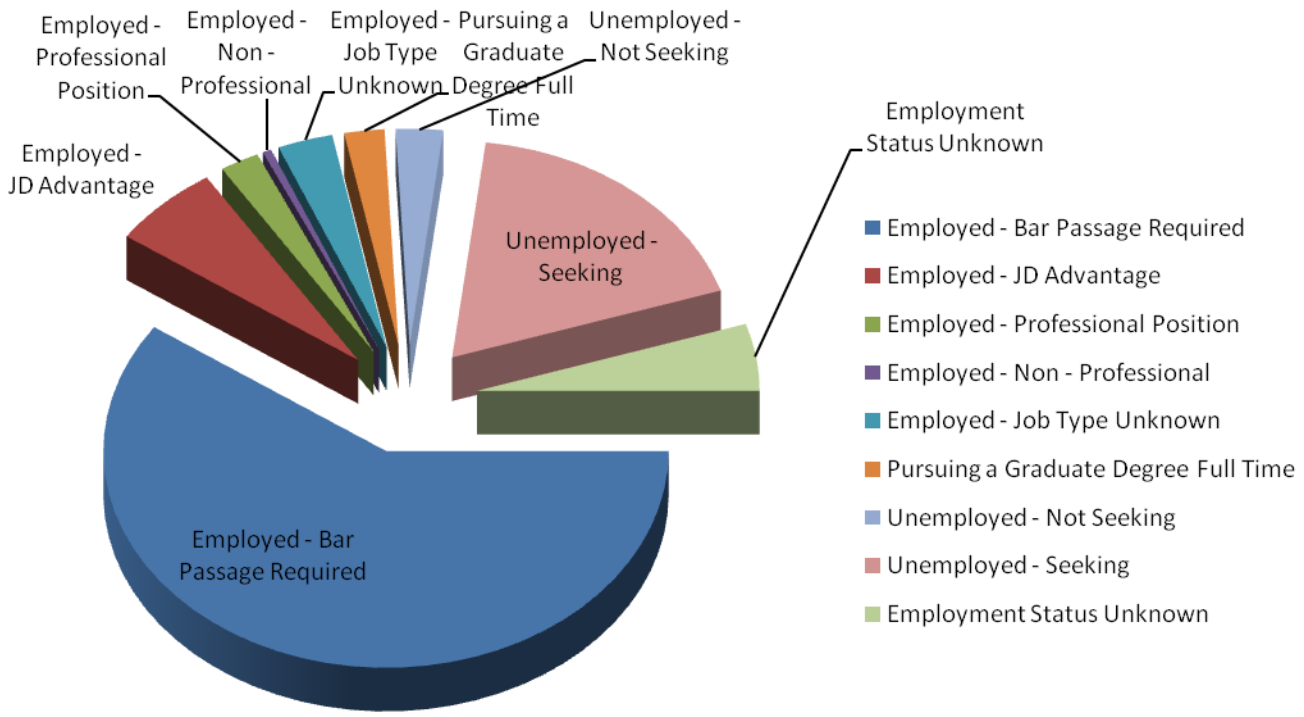

Note: Several members of the Class of 2011 have reported obtaining positions after the February 15 reporting deadline.

JOB TYPE	Total #	Percentage
Law Firms*	111	69.7%
Business & Industry	16	10.1%
Government	16	10.1%
Public Interest	6	3.8%
Judicial Clerkships	4	2.5%
Academia	2	1.3%
Unknown Job Type	4	2.5%
TOTALS	159	100.0%

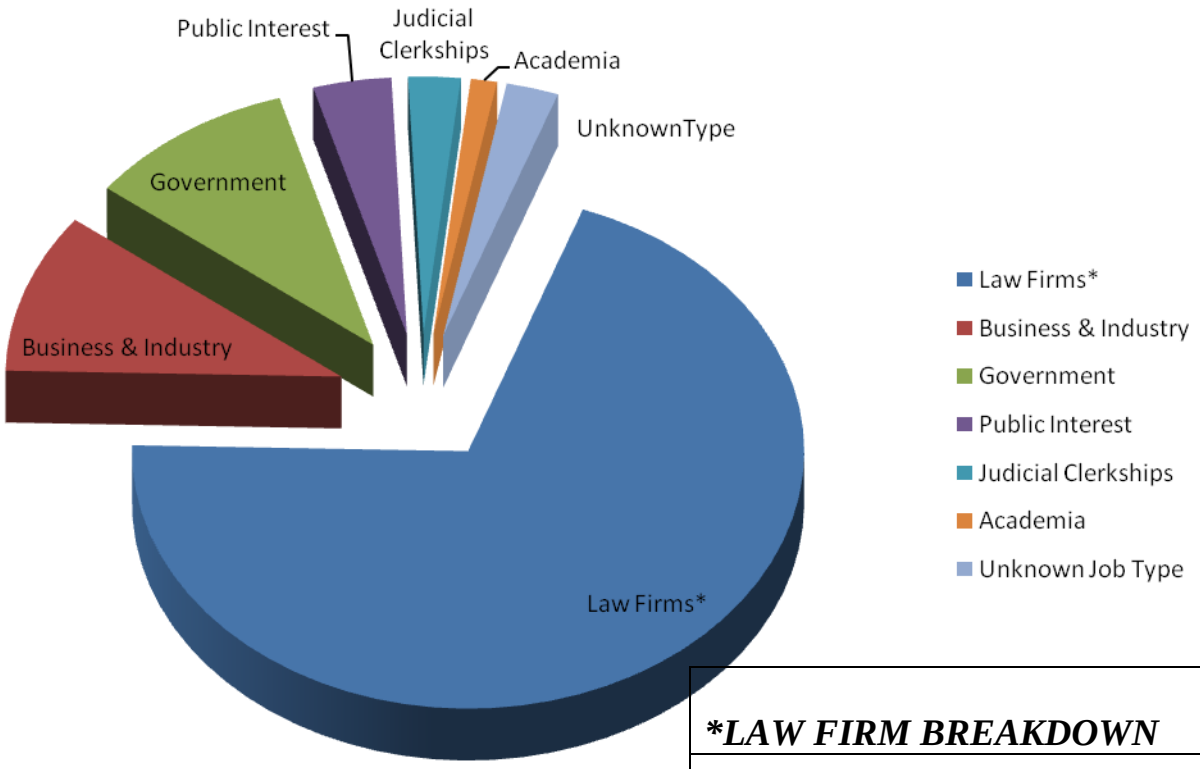

LAW FIRM BREAKDOWN	***Total #***
Solo	*12*
2 to 10	*53*
11 to 25	*11*
26 to 50	*1*
51 to 100	*5*
101 to 250	*1*
251 to 500	*0*
501 or more	*1*
Unknown Firm Size	*27*

Locations	Number Reported	Percentage
Florida	132	83.0%
Other States*	25	15.7%
Foreign	2	1.3%
TOTALS	159	100.0%

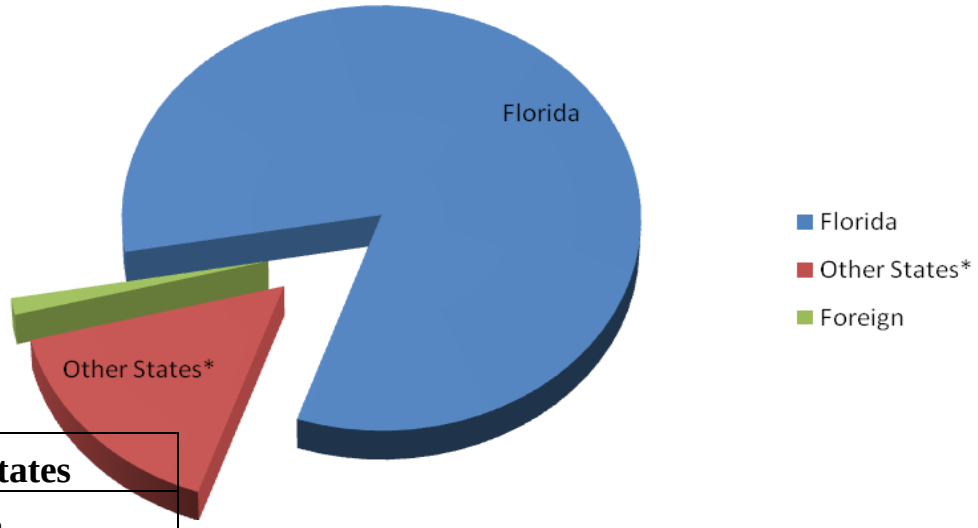

*Other States
California
District of Columbia
Georgia
Illinois
Maryland
Nevada
New Jersey
New York
Ohio
Texas
Virginia
Washington

CLASS OF 2011
STARTING SALARY INFORMATION

Of the 159 reported employed, 72 disclosed starting salary. For long-term data on average Florida salaries, please click here.
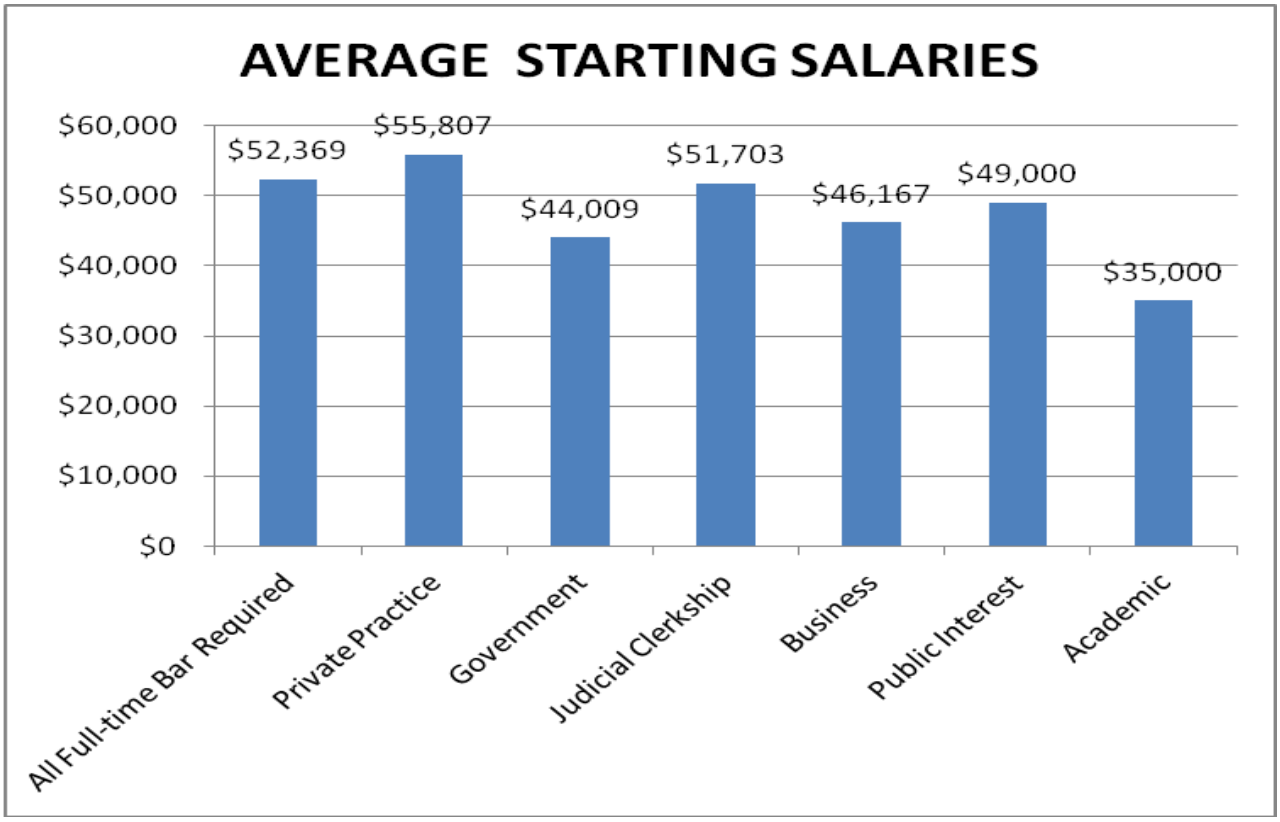
EMPLOYMENT CATEGORIES	AVERAGE SALARIES
All Full-time Bar Required	$52,369
Private Practice	$55,807
Government	$44,009
Judicial Clerkship	$51,703
Business	$46,167
Public Interest	$49,000
Academic	$35,000